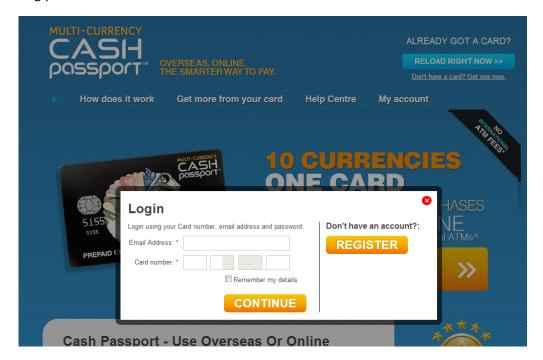
Automated Cash Out Process

Website: www.cashpassport.com.au

Click on My Account



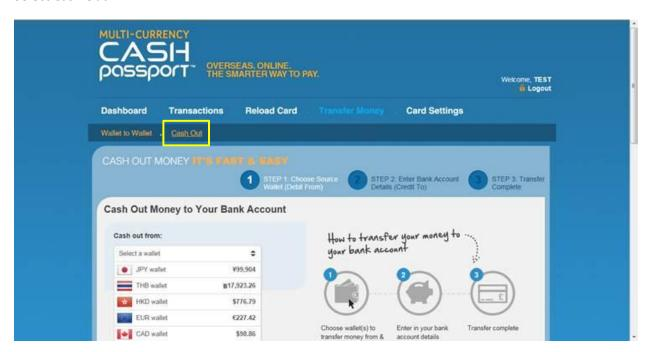
Log in using your email address and card number



Select the Transfer Money tab

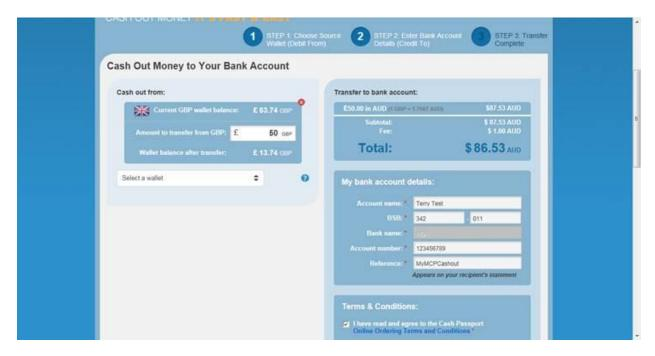


Select Cash Out



Select Wallet and amount - then input your bank details.

You can select more than one Wallet in the same cash out if desired.



Click next to confirm. Funds will be unloaded and confirmation page will appear with your Transfer Reference Number.

